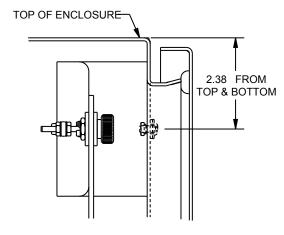
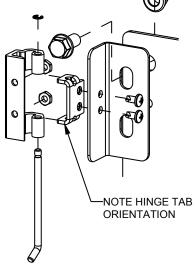
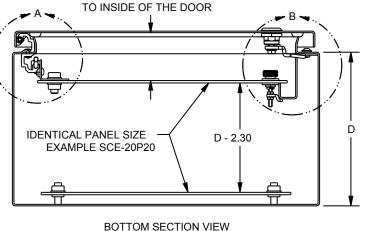
H - 3.00 W - 3.00 2.50 FROM PANEL FACE

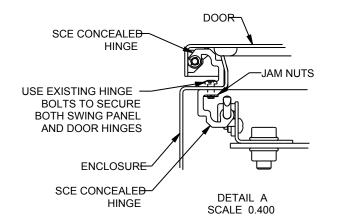
SAGINAW CONTROL & ENGINEERING SPEC-ELSP-16H-OR-LESS-INSTMAN SPECIFICATIONS, EL SWING OUT PANEL ENCLOSURE HEIGHT LESS THAN 16 HIGH

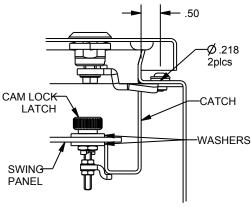
- 1. SCE-ELSP INTENDED FOR CONCEALED HINGE ENCLOSURES THAT ARE => 12.00 AND <= 16.00 IN HEIGHT. USE SCE-ELSP2 / SCE-ELSP3 FOR ENCLOSURES LARGER THAN 16 INCHES IN HEIGHT.
- 2. PANEL SWING IS APPROXIMATELY 115°
- 3. PANEL CONSTRUCTION IS 11GA H.R.S. BRACKET CONSTRUCTION IS 14GA H.R.S.
- 4. PANEL KIT CONCEALED HINGES BOLT IN BEHIND EXISTING CONCEALED HINGES ON ENCLOSURE AND REQUIRE 2 ADDITIONAL HOLES TO BE DRILLED IN THE FLANGE ON THE LATCHING SIDE FOR CATCHES.
- 5. PANEL KITS COMPATABLE WITH FLAT OR BENT SUBPANELS. PANEL IS NOT INCLUDED WITH KIT.











DETAIL B SCALE 0.400