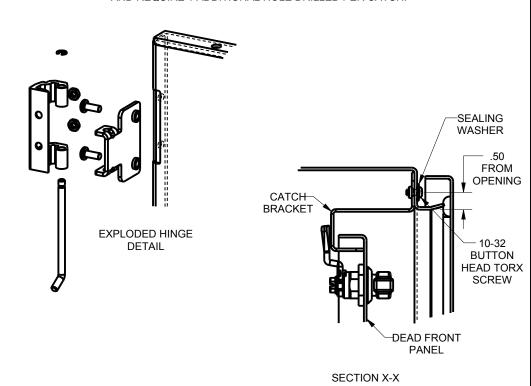
APROX. 2.59 FROM THE EDGE OF THE OPENING DRILL Ø 218 HOLE FOR EACH CATCH

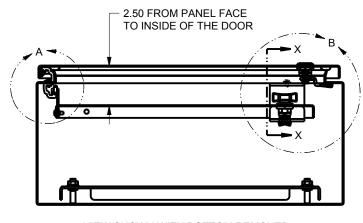
DEAD FRONT PANEL HEIGHT = ENCLOSURE OPENING - 1.50 DEAD FRONT PANEL WIDTH = ENCLOSURE OPENING - 0.693

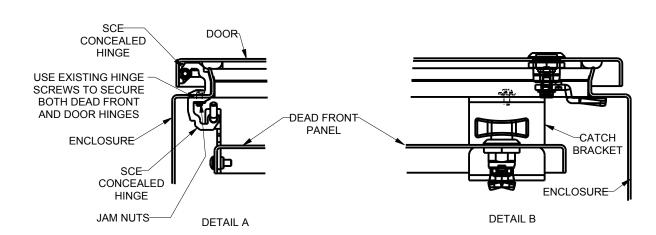
SAGINAW CONTROL & ENGINEERING DEAD FRONT, WALLMOUNT, INSTALLATION

NOTES:

- 1. DEAD FRONT PANELS ARE ABLE TO SWING 120°
- 2. CONSTRUCTION IS 14GA. CARBON STEEL.
- 3. PANELS BOLT BEHIND EXISTING CONCEALED HINGES AND REQUIRE 1 ADDITIONAL HOLE DRILLED PER CATCH.







VIEW SHOWN WITH BOTTOM REMOVED