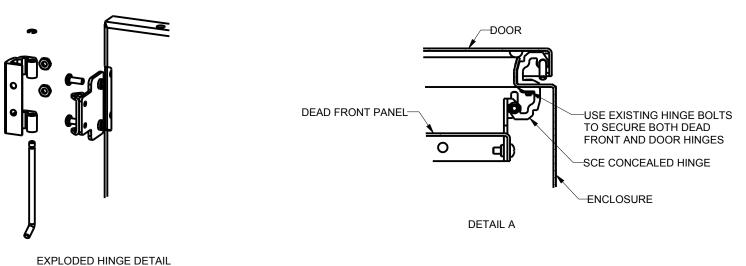
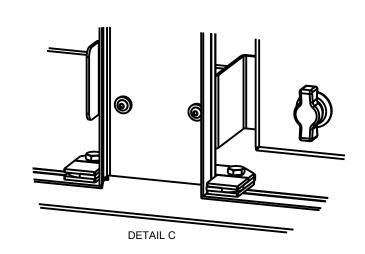
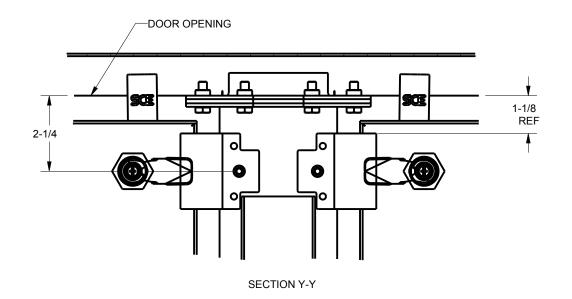
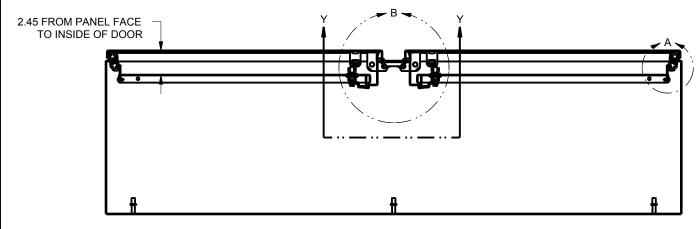
## SAGINAW CONTROL & ENGINEERING DEAD FRONT, WALLMOUNT TWO DOOR WITH CENTER CHANNEL



DEAD FRONT PANEL SIZE: HEIGHT = ENCL. OPENING - 1.50" WIDTH = ENCL. OPENING - 0.75"







VIEW SHOWN WITH THE DOORS & DEAD FRONT CLOSED BOTTOM VIEW SECTION Z-Z

