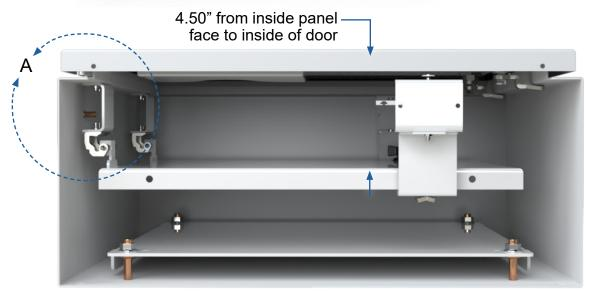
## **SCE-115259 INSTALLATION**



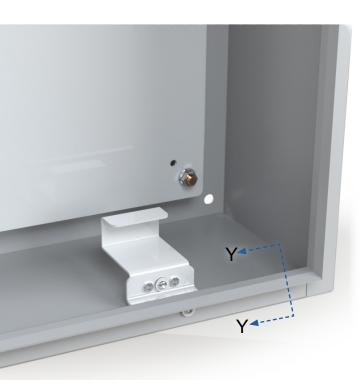
Use dead front spec. for enclosure type that offset bracket is used in to determine mounting hole locations.



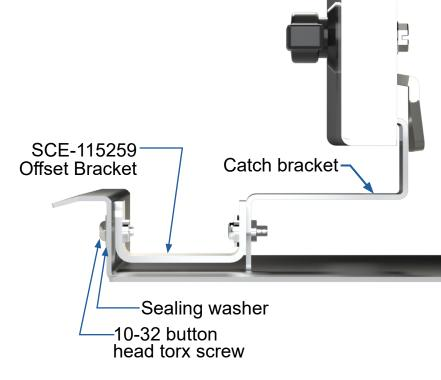


Bottom view section X-X View shown with doors and dead front panels closed

1



Bottom Isometric View No door shown



Section Y-Y

